


What is PC MOUSE????

PC Mouse is a small hand-held pointing and selecting device used to move the cursor on your screen. As you slide PC Mouse on the mouse pad, the cursor moves correspondingly. Three buttons on top of mouse allow you to activate functions by the use of pop-up menus. PC Mouse software with pop-up menus has been created for some of your favorite software programs: Lotus 1-2-3[™], Personal Editor[™], VisiCalc[®], WordStar[®], Volkswriter[™] and Multiplan[™]. The pop-up menus are transparent to the underlying program, and no modification to your existing software is required. Pop-up menus allow you to select and execute commands at the press of a button. No longer do you have to memorize commands.

Even if you are an expert typist, moving around in spreadsheets and wordprocessors will be faster and easier than ever before. PC Mouse interfaces through an RS-232 asynchronous communication port. Since there are no moving parts, no maintenance or cleaning is required. PC Mouse software is compatible with PC-DOS 1.10 and 2.00. Only 10K of memory and disk space are used by the mouse driver.

—signifies manufacturers' trademark
—signifies manufacturers' registered trademark



APPLICATION:

With the help of the function buttons/pop-up menus, PC Mouse can be used to do word processing, spreadsheets and graphics.

PC MOUSE PACKAGE INCLUDES: HARDWARE

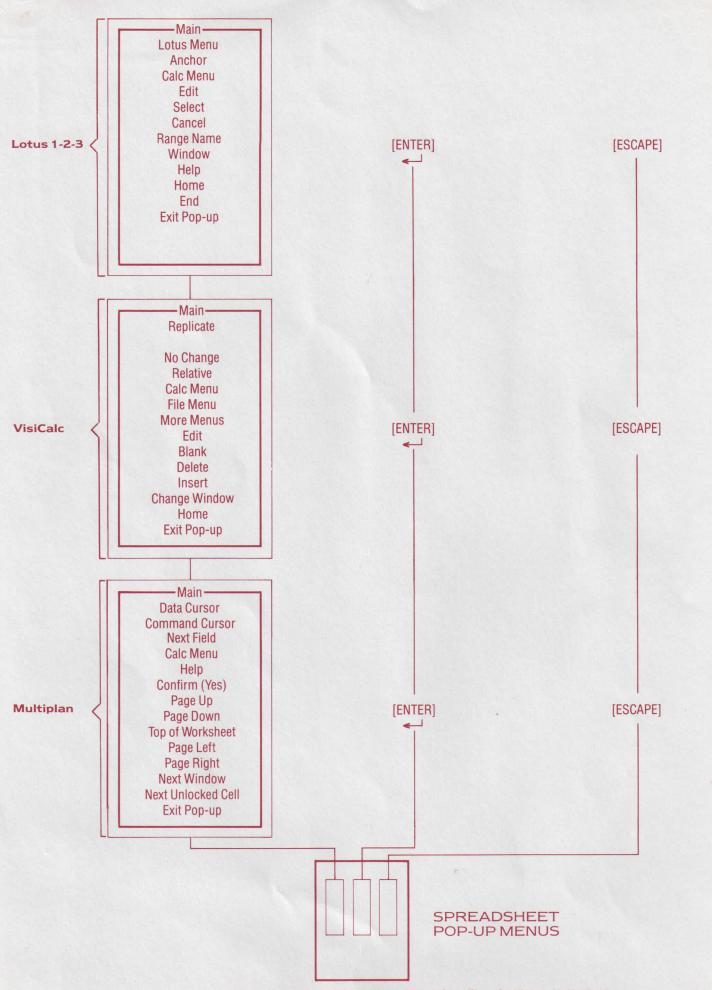
Optical mouse and pad, RS-232 interface box and cable, and a power supply.

SOFTWARE

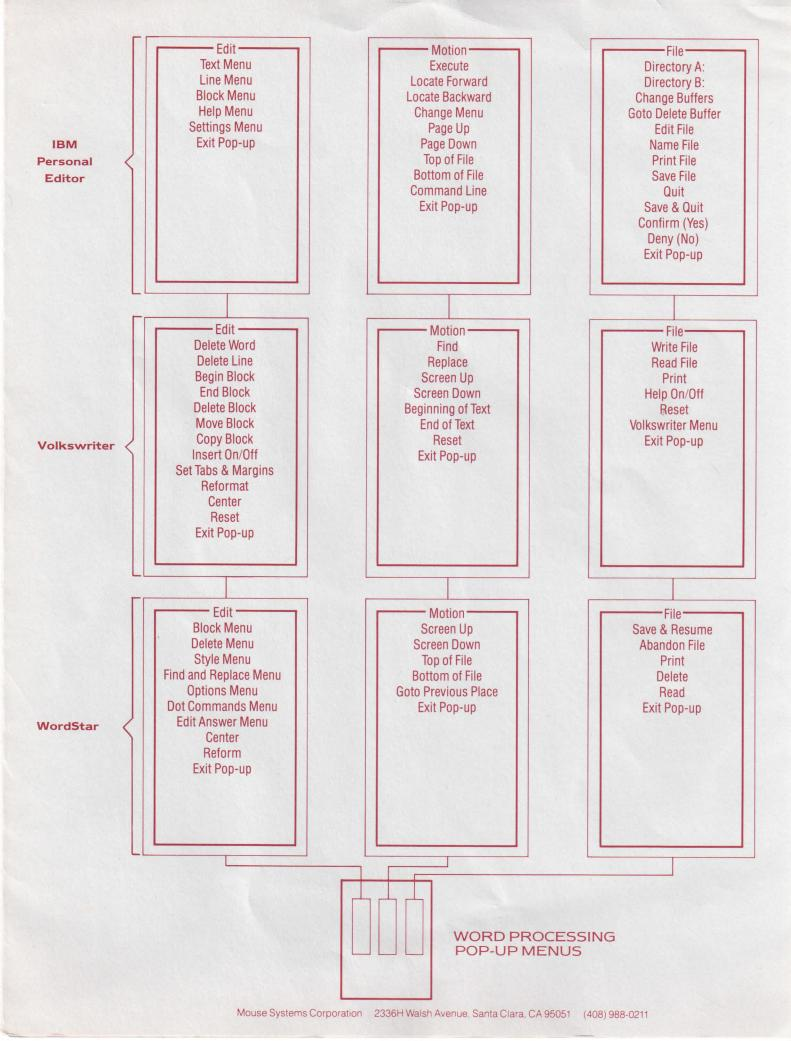
Pop-up menu software Version 2.0 provides pop-up menus for Lotus 1-2-3, Personal Editor, VisiCalc, WordStar, Volkswriter, and Multiplan.

COMPATIBLE WITH: IBM PC and all PC compatibles; PC-DOS 1.10 and PC-DOS 2.00

Mouse Size: 3.85" x 2.60" x 1.06" (9.8 cm x 6.6 cm x 2.8 cm) Mouse Weight: 3.50 oz. (100 g)







MOUSE SYSTEMS CORPORATION Prices effective September 1, 1983

PRODUCT	SUGGESTED RETAIL PRICE	
PC Mouse package includes:		
Hardware Mouse, mouse pad, interface to RS-232C, and power supply. Works with the IBM PC and PC compatibles (PC-DOS Versions 1.10 and 2.00).	\$295.00	
Software Pop-up menu software for PC Mouse. Works with Lotus 1-2-3, Personal Editor, VisiCalc, WordStar, Volkswriter, and Multiplan (Version 2.0).		

16

\$275.00	
\$95.00	
\$69.00	
	\$95.00

Supersedes all previous price lists. Prices subject to change without notice.

What is PC Mouse?

PC Mouse combines an optical mouse with pop-up menu software to allow you to quickly and easily move the cursor and select commands without using the keyboard.

What will PC Mouse do for me?

PC Mouse will make almost all of your software easier to learn and use. Since it allows you to rapidly position the cursor on the screen, you don't have to memorize all sorts of strange command sequences to move around in a spreadsheet or text document. Since PC Mouse supports a "pop-up" menu style of interaction, many commands can be issued without typing and without using the keyboard. Commands are selected from a list, so memorization of complicated command codes as well as "typos" are eliminated.

What are Pop-up menus?

The latest PC Mouse software is called Pop-up menu software. Unlike fixed menus, pop-up menus appear on the screen when needed, and disappear when the desired command is selected. The pop-up menus are completely transparent to the underlying program. The menus take up no screen space except when they are actually being used. Since the same pop-up menu style of interaction is used with all programs, you are presented with a consistent user interface across all applications. To date, MSC has developed pop-up menus for:

Lotus 1-2-3	
VisiCalc	
Multiplan	

WordStar Personal Editor Volkswriter

Why should I use PC Mouse with Lotus 1-2-3?

Pop-up-menu software makes Lotus 1-2-3 easy to learn and fast to use. You'll like the way you can move around in your spreadsheet with PC Mouse in your left hand while entering numerical data with your right hand. Buttons two and three can be used for extra speed. PC Mouse software is automatically installed during "boot-up" and fits on your Lotus 1-2-3System disk.

Is PC Mouse difficult to install?

No. All necessary hardware is supplied by Mouse Systems. Simply plug one end of the RJ11C cable into the interface box, and the other end into the RS232C (COM1) port of your PC. After a short calibration routine, PC Mouse is ready to use. PC Mouse software can be installed on your program disk using a one line installation procedure. The software uses less than 10K of disk space.